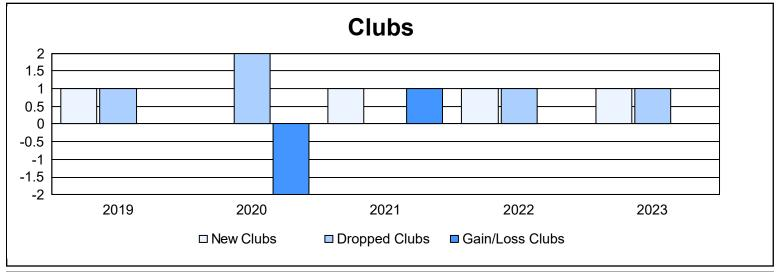
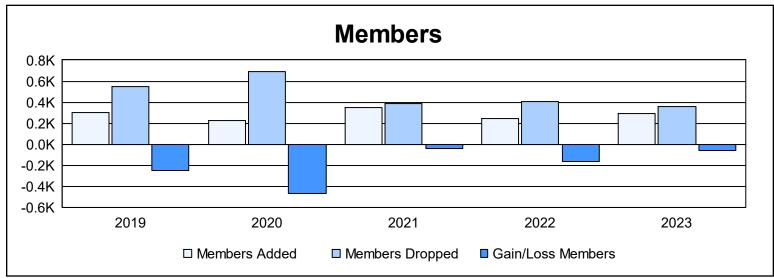
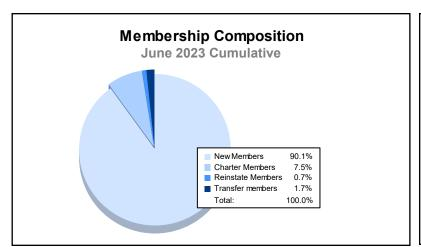
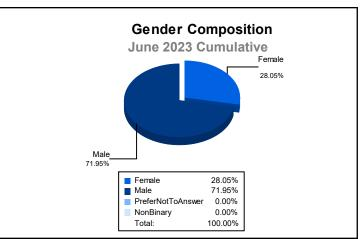
District 333 E As of June 2023 Cumulative

| Year | New Clubs | Dropped Clubs | Gain/ Loss Clubs | New Members | Charter Members | Reinstate Members | Transfer Members | Total Member Added | Total Members Dropped | Gain/ Loss Members |
|-----------|--------------|------------------|------------------------|----------------|--------------------|----------------------|---------------------|--------------------------|-----------------------------|--------------------------|
| 2018-2019 | 1 | 1 | 0 | 268 | 25 | 4 | 1 | 298 | 546 | -248 |
| 2019-2020 | 0 | 2 | -2 | 213 | 2 | 5 | 3 | 223 | 688 | -465 |
| 2020-2021 | 1 | 0 | 1 | 321 | 21 | 5 | 6 | 353 | 391 | -38 |
| 2021-2022 | 1 | 1 | 0 | 212 | 25 | 4 | 1 | 242 | 406 | -164 |
| 2022-2023 | 1 | 1 | 0 | 264 | 22 | 2 | 5 | 293 | 357 | -64 |
| Average | 1 | 1 | 0 | 256 | 19 | 4 | 3 | 282 | 478 | -196 |









MBR0065 Page 2 of 2 9/8/2023 4:13:43PM